


RS3A-RS3M

Technical Data Data Sheet N1813, Rev.A



RS3A-RS3M SURFACE MOUNT SUPER FAST RECTIFIER



Features

- Glass Passivated chip junction
- Built-in strain relief
- Fast switching speed for high efficiency
- High temperature soldering guaranteed: 250°C/10 second at terminals
- This is a Pb Free Device
- All SMC parts are traceable to the wafer lot
- Additional testing can be offered upon request

Mechanical Data

- Case: SMC molded plastic
- Epoxy: UL 94V-0 rate flame retardant
- Lead: Solder plated, solderable per MIL-STD-202E method208C
- Polarity: Color band denotes cathode end
- Weight: 0.21 grams

Maximum Ratings and Electrical Characteristics @TA=25°C unless otherwise specified

Type Number	Symbol	RS3A	RS3B	RS3D	RS3G	RS3J	RS3K	RS3M	Units
Peak Repetitive Reverse Voltage Working Peak Reverse Voltage DC Blocking Voltage	V _{RRM} V _{RWM} V _{DC}	50	100	200	400	600	800	1000	V
RMS Reverse Voltage	V _{RMS}	35	70	140	280	420	560	700	V
Average forward rectified output current @TL= 100°C	lo				3.0				А
Non-Repetitive Peak Forward Surge Current 8.3ms Single half sine-wave superimposed on rated load (JEDEC Method)	I _{FSM}	100				А			
Forward Voltage @I _F =3.0A	VF				1.3				V
Peak Reverse Current@TA = 25°CAt Rated DC Blocking Voltage@TA = 125°C	I _{RM}	та 10 250			μA				
Maximum Reverse Recovery Time (Note 1)	Trr		1:	50		250	50	00	ns
Typical Junction Capacitance (Note 2)	CJ	60				pF			
Typical Thermal Resistance Junction to Ambient (Note 3)	R _{0JA} R _{0JL}	50 15				°C/W			
Operating and Storage Temperature Range	T _J , T _{STG}	-55 to +150					°C		

Note: 1. Measured with I_F =0.5A, I_R =1.0A, I_m =0.25A,

2. Measured at 1.0 MHZ and applied reverse voltage of 4.0 VDC

3. Thermal resistance from Junction to ambient and from junction to lead mounted on PCB with 0.3×0.3 " (8.0 \times 8.0mm) copper pad areas

- China Germany Korea Singapore United States •
- http://www.smc-diodes.com sales@ smc-diodes.com •

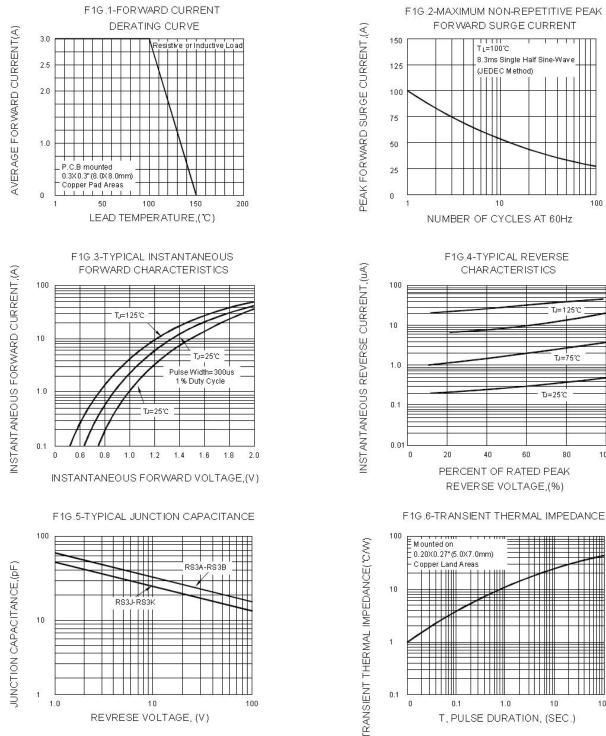
Circuit Diagram





Technical Data Data Sheet N1813, Rev.A

Ratings and Characteristics Curves



10

RS3A-RS3M



100

TJ=125%

TJ=75°C

80

100

100

TJ=25°C

60

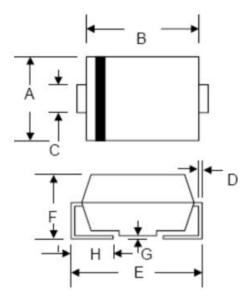
• China - Germany - Korea - Singapore - United States • http://www.smc-diodes.com - sales@ smc-diodes.com •



RS3A-RS3M

Technical Data Data Sheet N1813, Rev.A

Mechanical Dimensions SMC



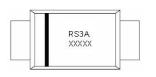
SYMBOL	Millir	neters	Inches		
STNIBOL	Min.	Max.	Min.	Max.	
А	5.59	6.22	0.220	0.245	
В	6.60	7.11	0.260	0.280	
С	2.90	3.20	0.114	0.126	
D	0.152	0.305	0.006	0.012	
E	7.75	8.13	0.305	0.320	
F	2.00	2.62	0.079	0.103	
G	-	0.203	-	0.008	
н	0.76	1.52	0.030	0.060	

Ordering Information

Device	Package	Shipping
RS3A-RS3M	SMC (Pb-Free)	3000pcs / reel

For information on tape and reel specifications, including part orientation and tape sizes, please refer to our tape and reel packaging specification.

Marking Diagram



Where XXXXX is YYWWL

RS3A

YY WW

L

= Type Number

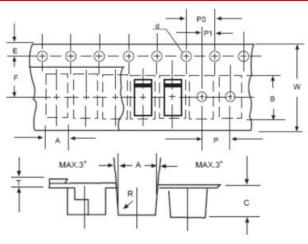
= Year

= Week

= Lot Number

Cautions: Molding resin Epoxy resin UL:94V-0

Carrier Tape Specification SMC



SYMBOL	Millimeters			
	Min.	Max.		
A	5.90	6.10		
В	8.20	8.40		
С	2.40	2.60		
d	1.40	1.60		
E	1.40	1.60		
F	7.60	7.70		
Р	7.90	8.10		
P0	3.90	4.10		
P1	3.90	4.10		
Т	-	0.600		
W	15.80	16.20		

- China Germany Korea Singapore United States •
- http://www.smc-diodes.com sales@ smc-diodes.com •





Technical Data Data Sheet N1813, Rev.A





DISCLAIMER:

1- The information given herein, including the specifications and dimensions, is subject to change without prior notice to improve product characteristics. Before ordering, purchasers are advised to contact the SMC - Sangdest Microelectronics (Nanjing) Co., Ltd sales department for the latest version of the datasheet(s).

2- In cases where extremely high reliability is required (such as use in nuclear power control, aerospace and aviation, traffic equipment, medical equipment, and safety equipment), safety should be ensured by using semiconductor devices that feature assured safety or by means of users' fail-safe precautions or other arrangement.

3- In no event shall SMC - Sangdest Microelectronics (Nanjing) Co., Ltd be liable for any damages that may result from an accident or any other cause during operation of the user's units according to the datasheet(s). SMC - Sangdest Microelectronics (Nanjing) Co., Ltd assumes no responsibility for any intellectual property claims or any other problems that may result from applications of information, products or circuits described in the datasheets.

4- In no event shall SMC - Sangdest Microelectronics (Nanjing) Co., Ltd be liable for any failure in a semiconductor device or any secondary damage resulting from use at a value exceeding the absolute maximum rating.

5- No license is granted by the datasheet(s) under any patents or other rights of any third party or SMC - Sangdest Microelectronics (Nanjing) Co., Ltd.

6- The datasheet(s) may not be reproduced or duplicated, in any form, in whole or part, without the expressed written permission of SMC - Sangdest Microelectronics (Nanjing) Co., Ltd.

7- The products (technologies) described in the datasheet(s) are not to be provided to any party whose purpose in their application will hinder maintenance of international peace and safety nor are they to be applied to that purpose by their direct purchasers or any third party. When exporting these products (technologies), the necessary procedures are to be taken in accordance with related laws and regulations..

http://www.smc-diodes.com - sales@ smc-diodes.com -